FACT SHEET

As at 31 Mar 2023



Overview

Frasers Property (Thailand) Public Company Limited ("FPT"), a subsidiary of Frasers Property Group is a leading provider of integrated real estate platform with multi-asset class expertise. FPT together with its subsidiary, Golden Land Property Development Public Company Limited ("GOLD") has businesses in Industrial, Residential, Commercial and Hospitality property in Thailand.

FPT is also the sponsor and manager of Thailand's largest industrial REIT, Frasers Property Thailand Industrial Freehold & Leasehold REIT ("FTREIT"), which is focused on industrial and logistics properties in Thailand; while GOLD is a sponsor and property manager of Golden Ventures Leasehold Real Estate Investment Trust ("GVREIT"), a REIT focused on commercial properties. FPT, FTREIT and GVREIT are listed on the Stock Exchange of Thailand.

At a Glance

- Residential Property 78 active projects worth THB 100 bn
- 30 Townhouses
- 35 Single/ Semi detached houses
- 13 Upcountry projects

Industrial Property

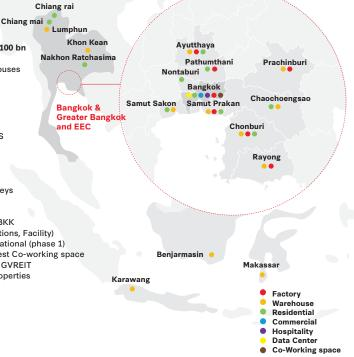
3.42 mm sq.m. AUM 86% occ rate AUM 130k sq.m. pre-committed BTS

Commercial Property

249K sq.m. NLA 5 offies buildings 5 hotels with a total of 1,100 keys

Other Investment

1st hyperscale Data center in BKK Uptime Tier III (Design, Operations, Facility) 30,000 sq.m. of GFA fully operational (phase 1) ~ 28,000 sq.m. Thailand's largest Co-working space THB 57.2 bm worth of FTREIT, GVREIT combined total investment properties as of 31 Mar 2023



Key Investment Highlight

Top 5 residential developer in Thailand	The largest industrial property provider in Thailand	One of leading commercial developers in Thailand	Investment in the first hyperscale data centre provider	Investment in Thailand's largest co-working space provider
				provider

Accelerating Growth from 'Industrial Pure-Play' towards Thailand's leading Integrated Real Estate Developer with deep expertise across property value chain across geographies

- > Consolidated revenue for 2Q2023 increased 0.3% Y-o-Y to THB 3,424 million
- > Net profit attributable to owner of the Company for 2Q2023 increased 1% Y-o-Y to THB 313 million
- > Earnings per share for 2Q2023 remained at THB 0.13 in comparison with 2Q2022

Group Structure and Businesses



Residential Property

Highly desirable living proposition attractive to occupier demand across diverse market segments including low rise residential projects of single-detached houses, semi-detached houses and townhouses



Industrial Property

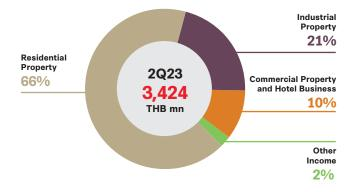
Deliver tailored industrial property solutions with end-to-end execution capabilities across facility development, asset management and recycling



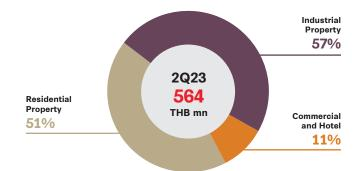
Commercial Property

Landmark commercial, hospitality and mixed-use developments in the heart of Bangkok's CBD with key focus on unique building concept, management efficiency and quality in order to grow rental occupancy and strengthen cashflow generating capacity

Revenue by Segment



EBIT by Segment*



*Excludes share of profit of Asso. & JV net of unrealized gains on sales of properties, & EBIT from others and elimination

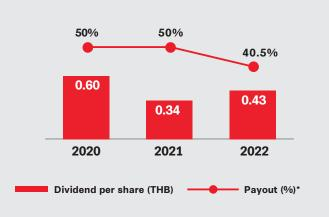


Stock information	ock information				
Tickers	SET : FPT Bloomberg : FPT TB Reuters: FPT.BK				
Date of listing	13-Jun-02				
No. of paid-up shares	2,319,277,419				
Market capitalization*	THB 35,484mn				
Financial year end	30-Sep				
52 Week High/Low*	13.60 / 15.60				
P/E*	17.5x				
P/BV*	1.00x				
Book Value per share*	THB 15.30				
Free Float	16.70% as of 23 Nov 2022				

*information as of 31 Mar 2023

Major shareholders					
As of 16 Jan 2023	No. of shares	%			
Frasers Assets Co., Ltd.	1,009,531,269	43.53			
Frasers Property Holdings (Thailand) Co., Ltd.	888,390,839	38.30			
DBS Bank Ltd.	115,501,515	4.98			
UOB KAY HIAN (HONG KONG) LIMITED - Client Account	71,500,000	3.08			
UBSUBS AG SINGAPORE BRANC	38,191,034	1.65			
Mr. Jatupon Kriangchaikijkul	23,429,147	1.01			
City Villa Co., Ltd.	23,429,147	1.01			
Prestige 2015 Co., Ltd.	17,062,555	0.74			

Dividend Payment



Financial Highlights				
Key Summary (THB mn)	2Q2022	2Q2022		
Selected Financials (THB mn)				
Total revenue	3,413	3,424		
EBITDA	1,391	1,105		
EBIT	629	564		
Profit for the year	311	318		
Profit attributable to owner of the Company	313	317		
EPS (baht)	0.13	0.13		
EBIT by Business segments (THB mn)				
Residential property	410	290		
Industrial property	211	324		
Commercial property & Hotel business	15	62		
Others & elimination	-6	-112		
Total	629	564		
Key ratio (%)				
ROA (%)	1.8%	2.1%		
ROE (%)	5.0%	5.8%		
IBD/E ratio (time)	1.54	1.58		